

# (12) United States Design Patent **McWillis**

(45) **Date of Patent:** 

(10) Patent No.:

US D586,228 S

Feb. 10, 2009

### (54) JAR CONFIGURATION

(75) Inventor: **Blake McWillis**, West Jordan, UT (US)

Assignee: Salt City Candle Company, Inc., West

Jordan, UT (US)

Term: 14 Years

Appl. No.: 29/289,216 (21)

(22) Filed: Jul. 10, 2007

(51) LOC (9) Cl. ...... 09-01

**U.S. Cl.** ..... **D9/633**; D6/451

Field of Classification Search ...... D9/600, D9/633, 500, 502-504, 516, 519, 549, 556-557; 206/457, 822; 215/400; 220/890, DIG. 1;

D3/270, 271.1; D7/514-515, 619.2, 628;

See application file for complete search history.

#### (56)**References Cited**

### U.S. PATENT DOCUMENTS

D216,422	S	*	1/1970	Koch D9/633
D309,847	S	»įk	8/1990	Scheurer D9/633
D342,392	S	*	12/1993	Mujica D6/451
				Slemmons D6/451
D490,654	S	*	6/2004	Allen et al D7/515

#### OTHER PUBLICATIONS

Visual and textual depiction of jar for candle, product sold by Salt City Candle Company, Inc. circa 2004.

Visual and textual depiction of jar for candle, product sold by Salt City Candle Company, Inc. circa 2004.

Visual and textual depiction of lid for candle jar, product sold by Salt City Candle Company, Inc. circa 2004.

\* cited by examiner

Primary Examiner—Sandra Morris (74) Attorney, Agent, or Firm—Thorpe North & Western, LLP

#### **CLAIM** (57)

The ornamental design for a jar configuration, as shown and described.

### DESCRIPTION


FIG. 1 is a perspective view of the jar configuration in accordance with the invention;

FIG. 2 is a front view of the invention as shown in FIG. 1, wherein an opposing rear view is a mirror image thereof;

FIG. 3 is a top view of the invention shown in FIG. 1; and,

FIG. 4 is bottom view of the invention shown in FIG. 1.

## 1 Claim, 1 Drawing Sheet






FIG. 1

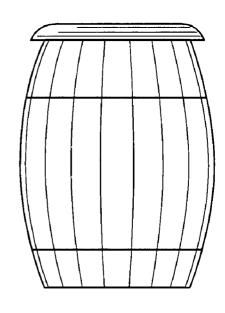


FIG. 2

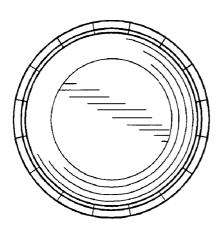


FIG. 3

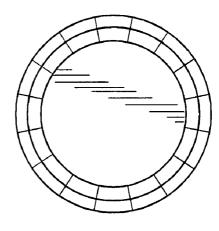


FIG. 4