

US00D532310S

(12) United States Design Patent (10) Patent No.:

Yourist (45) Date of Patent: ** Nov. 21, 2006

(54) CONTAINER

(75) Inventor: Sheldon Yourist, York, PA (US)

(73) Assignee: Graham Packaging Co., L.P., York,

PA (US)

(**) Term: 14 Years

(21) Appl. No.: 29/219,571

(22) Filed: Dec. 20, 2004

(51) LOC (8) Cl. 09-01

(52) **U.S. Cl.** **D9/538**; D9/551; D9/558

D9/556, 558, 560, 563–564, 569, 571–574, D9/763, 772–773, 776, 779; 215/379, 381–382.

215/385; 220/660, 662, 669 See application file for complete search history.

(56) References Cited

U.S. PATENT DOCUMENTS

D213,544 S	*	3/1969	Koenigsberg D9/551
D216,541 S	*	2/1970	Koenigsberg D9/538
D227,658 S	×	7/1973	Mascia et al D9/551
D227,872 S	*	7/1973	Stanley D9/773
D228,444 S	×	9/1973	Mascia et al D9/551
4,256,231 A	*	3/1981	Cioc et al 215/12.2
D280,486 S	×	9/1985	Reay D9/500
D471,815 S	*	3/2003	Gnann et al D9/503

FOREIGN PATENT DOCUMENTS

US D532,310 S

GB 3000368 * 9/2002

* cited by examiner

Primary Examiner—Ian Simmons
Assistant Examiner—Dana Sipos

(74) Attorney, Agent, or Firm—Venable LLP; James R. Burdett; Keith G. Haddaway

(57) CLAIM

The ornamental design for a container, as shown and described.

DESCRIPTION

FIG. 1 is a perspective view of a container according to the present invention;

FIG. 2 is a front view of a container according to the present invention, wherein the right side, left side, and back views are identical to the front view;

FIG. 3 is a side view of a container according to the present invention, taken along an edge;

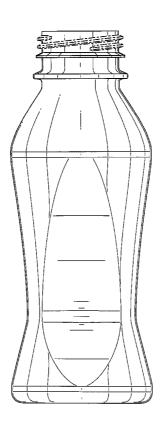
FIG. 4 a top view of a container according to the present invention;

FIG. 5 is a bottom view of a container according to the present invention; and,

FIG. $\mathbf{6}$ is a top perspective view of a container according to the present invention.

The broken lines shown in the drawings are for illustrative purposes only and form no part of the claimed design.

1 Claim, 6 Drawing Sheets



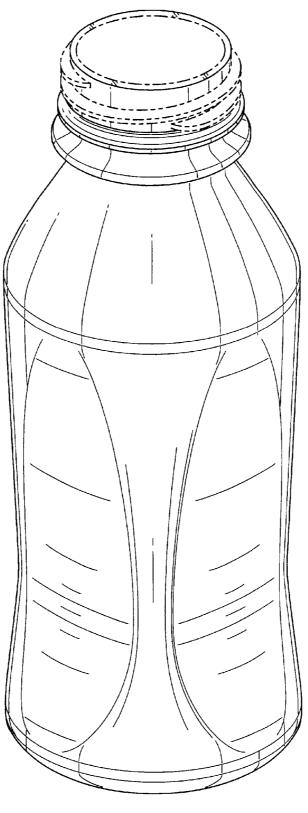


FIG. 1

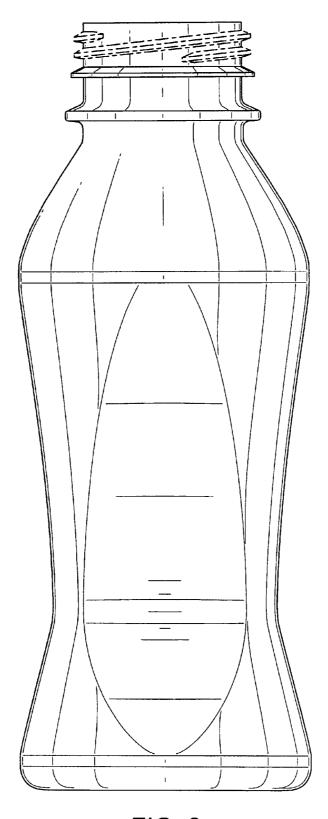


FIG. 2

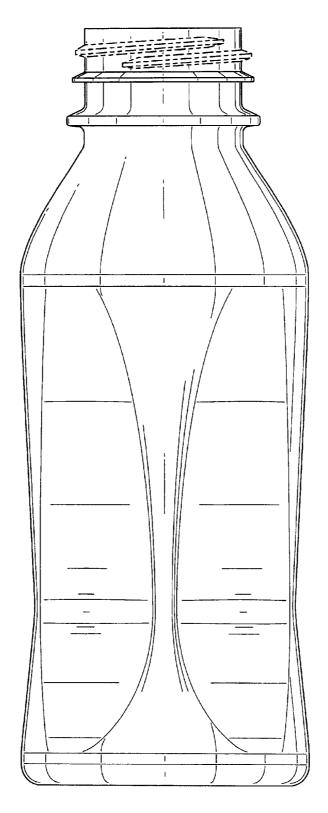


FIG. 3

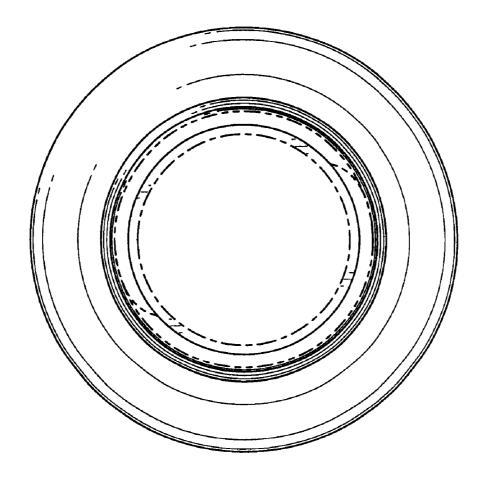


FIG. 4

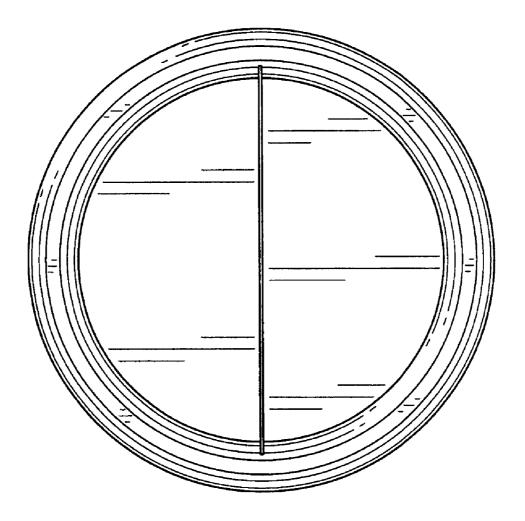


FIG. 5

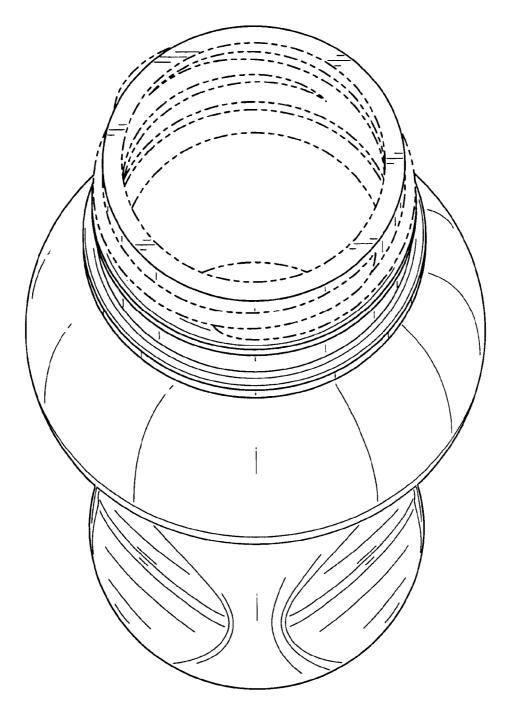


FIG. 6