

(12) United States Design Patent (10) Patent No.: Gidwell et al.

US D719,709 S

(45) **Date of Patent:**

** Dec. 16, 2014

(54)	STICK MOP				
(71)	Applicant:	Euro-Pro Operating LLC , Newton, MA (US)			
(72)	Inventors:	Christopher Gidwell, Auburndale, MA (US); Owen Johnson, Waltham, MA (US); William Scott Hughes, Waltham, MA (US)			
(73)	Assignee:	Euro-Pro Operating LLC , Newton, MA (US)			
(**)	Term:	14 Years			
(21)	Appl. No.:	29/465,362			
(22)	Filed:	Aug. 27, 2013			
(51)	LOC (10)	Cl 04-01			
	U.S. Cl.				
(32)	LISPC	D32/40			
(58)					
(36)					
	USFC	D32/40–46, 50; 15/119.1, 228; 401/138–140			
	See application file for complete search history.				
(56)		References Cited			

U.S. PATENT DOCUMENTS

				_	
D358,238 S	S	N.	5/1995	Barnett	D32/50
D446,896 S	S	*	8/2001	Cann	D32/40
D476,123 S	S	*	6/2003	Debreczeni	D32/50

D481,184 S *	10/2003	Clare et al D32/50
7,779,501 B2*	8/2010	Lacotta et al 15/118
D638,596 S *	5/2011	Vasilakes et al D32/50
D653,827 S *	2/2012	Lee D32/50
D657,928 S *	4/2012	Byrne D32/50
D658,344 S *	4/2012	Babic et al D32/50
D661,442 S *	6/2012	Kandasamy et al D32/40
D688,431 S *	8/2013	Luedke et al D32/32
D698,111 S *	1/2014	Casini et al D32/50
D704,910 S *	5/2014	Hughes et al D32/40

^{*} cited by examiner

Primary Examiner — Robin V Webster (74) Attorney, Agent, or Firm — Yang IPCo, PLLC

CLAIM

The ornamental design for a stick mop, as shown and

DESCRIPTION

FIG. 1 is a perspective view of the stick mop of this invention;

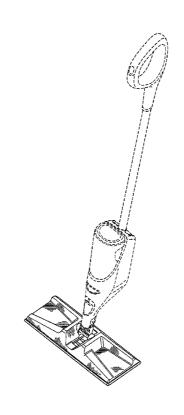
FIG. 2 is a front view of the stick mop of this invention;

FIG. 3 is a rear view of the stick mop of this invention;

FIG. 4 is a view of a left side of the stick mop of this invention; FIG. 5 is a view of a right side of the stick mop of this

FIG. 6 is a top view of the stick mop of this invention; and, FIG. 7 is a bottom view of the stick mop of this invention. The broken line showing is included for the purpose of illustrating and forms no part of the claimed design.

1 Claim, 4 Drawing Sheets



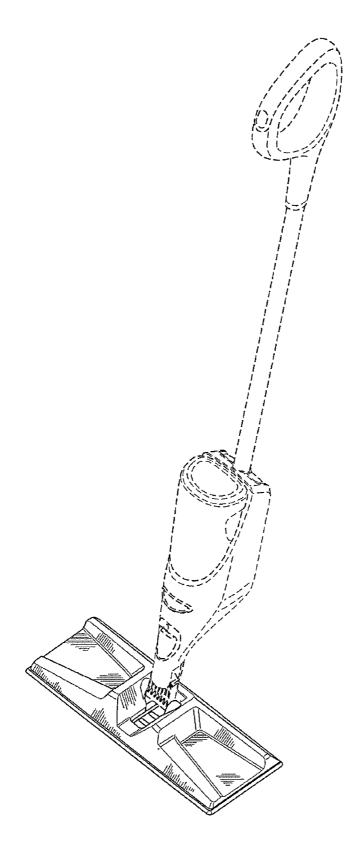
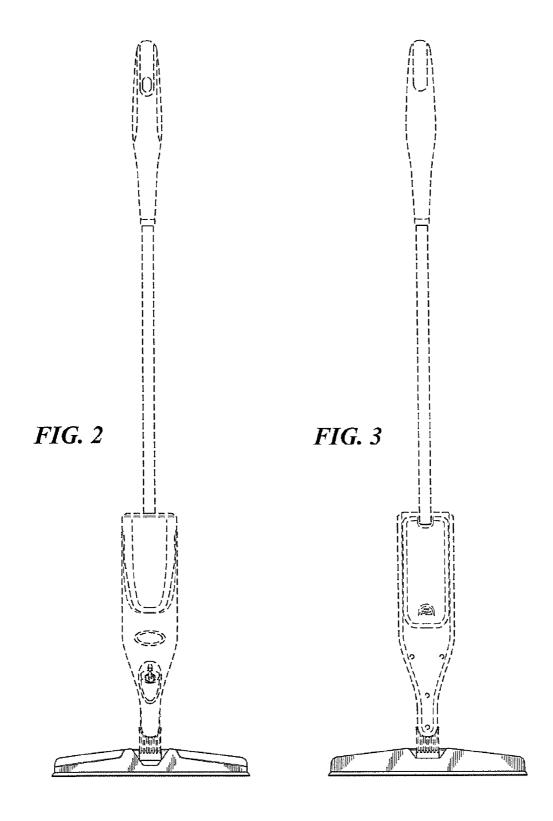
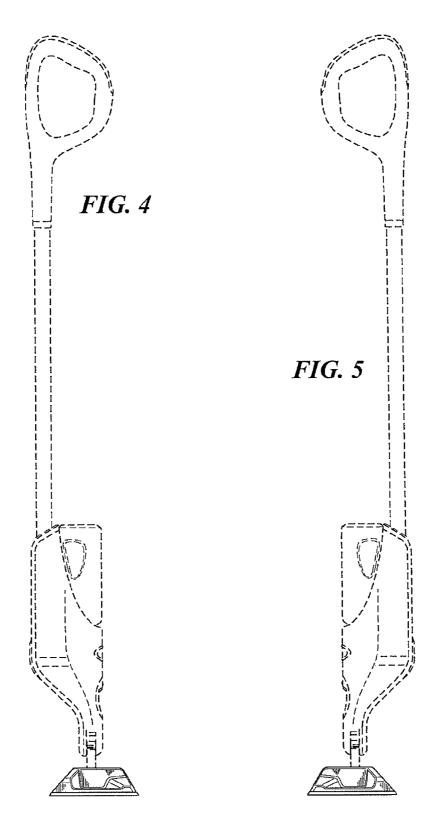


FIG. 1





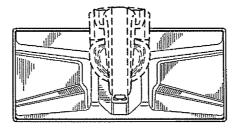


FIG. 6

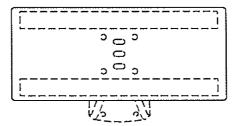


FIG. 7